
Prospects and limitations of modeling in the assessment of gene drive systems

Philipp W. Messer



Department of Computational Biology Cornell University

What do we expect to learn from a modeling analysis?

1. Qualitative predictions about the outcome of a drive release:

- Can a modification drive spread through the target population?
- Can a suppression drive eliminate the target population?
- Will resistance evolve and ultimately thwart a drive?
- Can a drive be confined to the target population?

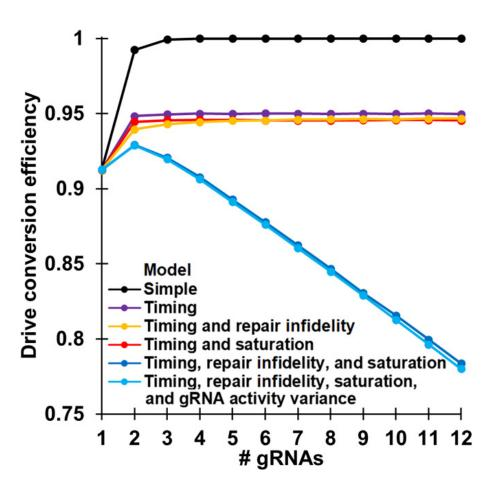
What do we expect to learn from a modeling analysis?

2. Quantitative predictions about the dynamics of the drive:

- How fast will the drive spread?
- What maximum frequency will it reach in the population?
- How long would it take until resistance evolves?
- Under which population parameters can the drive be confined?

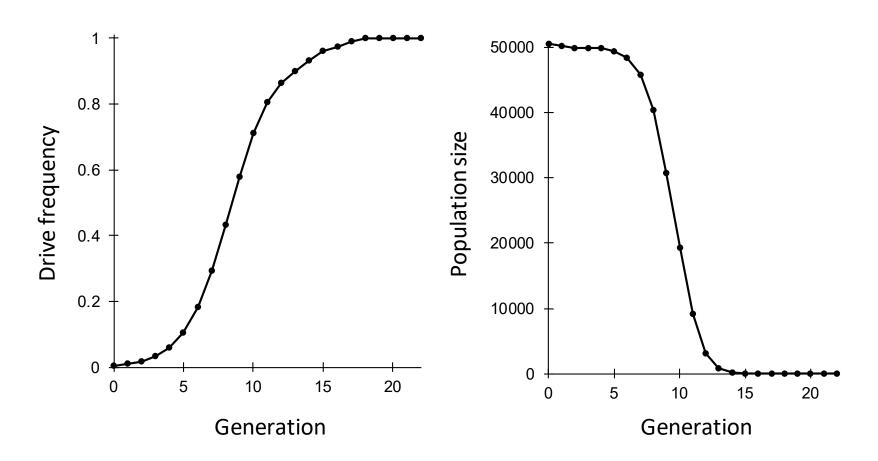
What level of biological realism needs to be included in a model so that it can make accurate predictions?

- .. Genetic complexity
- 2. Demographic complexity
- 3. Ecological complexity



Champer et al. 2019

Suppression homing drive in model of a randomly mating population:









Gene-drive-mediated extinction is thwarted by population structure and evolution of sib mating


James J. Bull,*,1 Christopher H. Remien2 and Stephen M. Krone2




The concept of a threshold-dependent gene drive

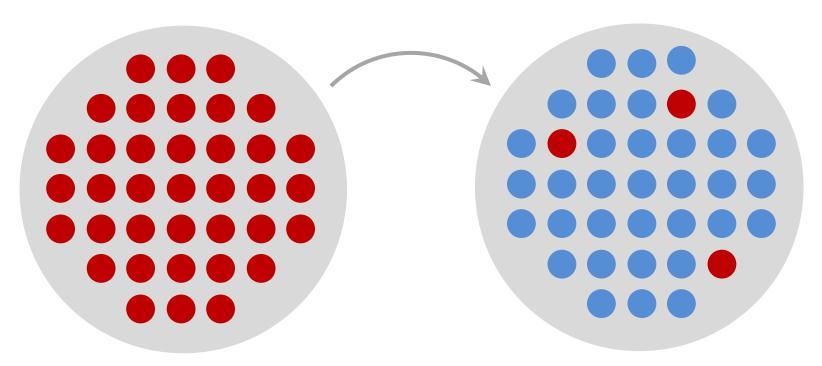


Wild type individuals







- Drive carriers
- Wild type individuals

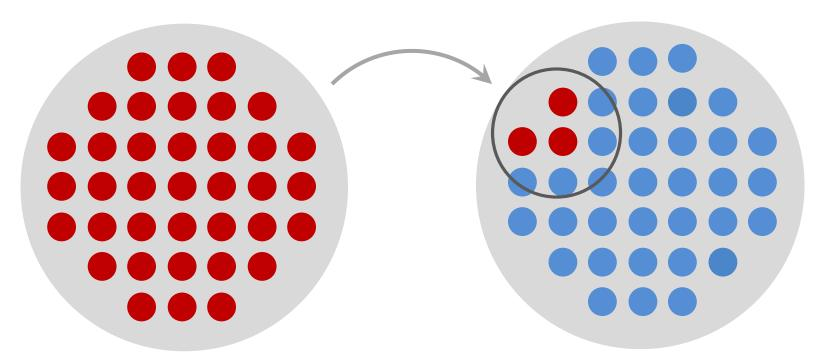


- Drive carriers
- Wild type individuals




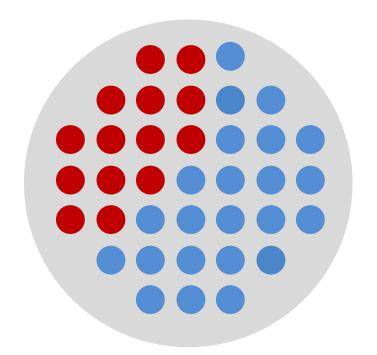


- Drive carriers
- Wild type individuals





- Drive carriers
- Wild type individuals





- Drive carriers
- Wild type individuals





- Drive carriers
- Wild type individuals

- Modeling allows us to study the expected behavior of a gene drive before any real-world application is considered.
- However, model assumptions (genetic, demographic, or ecological) can change the expected outcome in fundamental ways.
- This can raise questions about key concepts such as the notion of a "confineable" gene drive strategy.
- To assess whether any given model is appropriate and makes accurate predictions, experimental verification will remain critical.